

TYPICAL PLANTING LAYOUT SYMBOLS REPRESENT INSTALLED PLANT SIZE

NTS ABAL P401-940328

MINIMUM SETBACK DIMENSIONS

ALL DIMENSIONS ARE GIVEN IN MILLIMETERS

% % % % ; % % % % ; % % % % ;

MASTER PLANT LIST

PARKING SIGNAGE

TOWN OF CALEDON DETAIL

PROJECT NAME: DIXIE NORTH-(ABAL #3415) In the event of a discrepancy between the planting plan and the plant list quantities, the planting plan shall govern.

ŒY	QUANTI'	TY BOTANICAL NAME	COMMON NAME	CALIPER	HEIGHT	SPREAD	ROOT	REMARKS	SPACIN
	DECIDU	OUS TREES							
А	21	ACER X FREEMANII 'MARMO'	MARMO MAPLE	70mm	3500mm	15 <i>00</i> mm	S.B.	EQUAL FORM	
В	40	ACER RUBRUM	RED MAPLE	70mm	3500mm	1500mm	S.B.	EQUAL FORM	
,	27	ACER SACCHARUM 'LEGACY'	LEGACY SUGAR MAPLE	70mm	3500mm	1500mm	S.B.	EQUAL FORM	
>	6	GINKGO BILOBA	MAIDENHAIR TREE	70mm	3500mm	1500mm	S.B.	EQUAL FORM	
Ē	29	GLEDITSIA TRIACANTHOS VAR. INERMIS 'SHADEMASTER'	SHADEMASTER HONEY-LOCUST	70mm	3500mm	1500mm	S.B.	EQUAL FORM	
=	28	LIRIODENDRON TULIPIFERA	TULIP TREE	70mm	3500mm	15 <i>00</i> mm	S.B.	EQUAL FORM	
9	16	PLATANUS x ACERIFOLIA 'BLOODGOOD'	BLOODGOOD LONDON PLANETREE	70mm	3500mm	15 <i>00</i> mm	S.B.	EQUAL FORM	
ł	24	QUERCUS ALBA	WHITE OAK	70mm	3500mm	1500mm	S.B.	EQUAL FORM	
<	12	ULMUS AMERICANA 'VALLEY FORGE'	VALLEY FORGE ELM	70mm	3500mm	1500mm	S.B.	EQUAL FORM	
-	30	ULMUS 'MORTON'	ACCOLADE ELM	70mm	3500mm	1500mm	S.B.	EQUAL FORM	
-	15	TILIA AMERICANA	BASSWOOD	70mm	3500mm	15 <i>00</i> mm	S.B.	EQUAL FORM	
,	ORNAM	ENTAL TREES							
1	35	AMELANCHIER LAEVIS	ALLEGHENY SERVICEBERRY	3×50mm	2500mm	1200mm	S.B.	MULTI-STEM	
1	28	CERCIS CANADENSIS	EASTERN REDBUD	50mm	2500mm	1200mm	S.B.	EQUAL FORM	
>	11	PYRUS CALLERYANA 'CHANTICLEER'	CHANTICLEER PEAR	50mm	2500mm	1200mm	S.B.	EQUAL FORM	
	CONIFE	ROUS TREES							
2	62	ABIES CONCOLOR	WHITE FIR		2000mm	1000mm	S.B.	SPECIMEN	
₹	63	PICEA PUNGENS VAR. 'GLAUCA'	BLUE COLORADO SPRUCE		2000mm	1000mm	S.B.	SPECIMEN	
>	72	PINUS STROBUS	EASTERN WHITE PINE		2000mm	1000mm	S.B.	SPECIMEN	
	BROAD	LEAF EVERGREENS							
a	375	EUONYMUS FORTUNEI 'BLONDY'	BLONDY EUONYMUS			500mm	POTTED	MIN. 2 YRS. GTH.	500m
1	CONIFE	ROUS SHRUBS							
ь	325	JUNIPERUS SABINA 'ARCADIA'	ARCADIA JUNIPER			600mm	POTTED	MIN. 15 CANDLES	800m
.c	90	TAXUS X MEDIA 'DENSIFORMIS'	DENSE YEW			600mm	POTTED	MIN. 15 CANDLES	800m
	DECIDU	OUS SHRUBS							
dd	100	CORNUS SERICEA 'FARROW'	ARCTIC FIRE DOGWOOD		800mm		POTTED	MIN. 10 STEMS	700m
e	210	ROSA RUGOSA	RED RUGOSA ROSE		600mm		POTTED	MIN. 10 STEMS	800m
È	160	SALIX PURPUREA 'NANA'	BLUE ARCTIC WILLOW		600mm		POTTED	MIN. 10 STEMS	800m
19	105	PHYSOCARPUS OPULIFOLIUS 'DART'S GOLD'	DART'S GOLD NINEBARK		600mm		POTTED	MIN. 10 STEMS	700m
ر 1	60	RHUS AROMATICA 'GRO-LOW'	GRO-LOW FRAGRANT SUMAC		500mm		POTTED	MIN. 10 STEMS	800m
İ	245	SPIRAEA BUMALDA 'GOLDFLAME'	GOLDFLAME SPIREA		600mm		POTTED	MIN. 10 STEMS	700m
<	160	CORNUS ALBA 'ELEGANTISSIMA'	SILVER EDGE DOGWOOD		800mm		POTTED	MIN. 10 STEMS	800m
F	PERENNI.	als and grasses							
aa	54	PENNISETUM ORIENTALE 'KARLEY ROSE'	KARLEY ROSE FOUNTAIN GRASS				l gal. POT	MIN. 2 YRS. GTH.	500m
dd	540	HEMEROCALLIS 'STELLA D'ORO'	STELLA D'ORO DAYLILY				-	MIN. 2 YRS. GTH.	
cc	180	CALAMAGROSTIS X ACUTIFLORA 'KARL FOERSTER'	KARL FOERSTER FEATHER REED GRASS				_	MIN. 2 YRS. GTH.	
ldd	566	SEDUM SPECTABILIS 'AUTUMN JOY'	AUTUMN JOY SEDUM				_	MIN. 2 YRS. GTH.	
100									

* HYDROSEED MIX:

SEED MIXTURE AS SUPPLIED BY ONTARIO SEED COMPANY (1-800-465-5849) OR APPROVED EQUAL. APPLIED AT THE RATE SHOWN BELOW FOR THE MIX TYPE AND IN ACCORDANCE WITH THE SUPPLIER'S INSTRUCTIONS.

HYDROSEED TYPE A - OSC 8125 NATIVE PRAIRIE LOW **GROW GRASS MIXTURE**

55% CREEPING RED FESCUE (Festuca rubra) KENTUCKY BLUEGRASS (Poa pratensis) 27% PERENNIAL RYEGRASS (Lolium perenne) 15% WHITE CLOVER (Trifolium repens) 3%

SEED RATE: 180kg/ha

NURSE CROP

ANNUAL RYE GRASS SEED RATE: 22kg/h

HYDROSEED TYPE B - OSC 8130 NATIVE MEDIUM HEIGHT **GRASS MIXTURE**

TURF TYPE TALL FESCUE (Festuca rubra) 25% ALKALAI GRASS (Puccinellia nuttalliana) 20% CREEPING RED FESCUE (Fescue rubra) 20% TURF TYPE PERENNIAL RYEGRASS (Lolium perenne) 20% KENTUCKY BLUEGRASS (Poa pratensis) 15%

SEED RATE: 180kg/ha

NURSE CROP

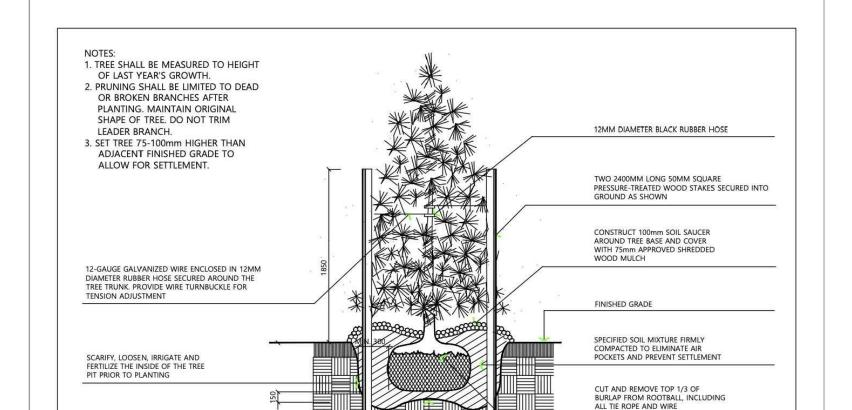
ANNUAL RYE GRASS SEED RATE: 22kg/h

* TERRASEED MIX:

TERRASEED TYPE A: OSC 7070 ULTRA LAWN SEED MIXTURE

NURSE CROP

ANNUAL RYE GRASS SEED RATE: 22kg/h



STANDARD No. 700 NOW 800

STANDARD No. 1100 NOW 700

REVISION

12mm DIAMETER BLACK RUBBER HOSE LOOPED ABOVE FIRST STRONG BRANCH

12-GAUGE GALVANIZED WIRE

12-GAUGE GALVANIZED WINE ENCLOSED IN 12mm DIAMETER RUBBER HOSE SECURED AROUND TREE TRUNK. PROVIDE WIRE TURNBUCKLE FOR TENSION ADJUSTMENT

RODENT PROTECTION TO BE REMOVED PRIOR

MIN. TWO 2400mm, LONG 50mm SQUARE PRESSURE-TREATED WOOD STAKES SECURED INTO GROUND AS SHOWN ENSURE STAKES ARE INSTALLED STRAIGH

PROVIDE APPROVED SPIRAL PLASTIC

AROUND TREE BASE AND COVER WITH 75mm APPROVED SHREDDED PINE MULCH

SPECIFIED TRIPLE MIX SOIL MIXTURE

B.B.

STANDARD No. 800

DATE: JUNE 08

NTS

COMPACTED SUBGRADE

JUNE 08

APR'D DATE

SLOPE SITUATION

PROVIDE 75mm SOIL MOUND AT BASE OF PIT AS SHOWN COMPACTED SUBGRADE TOWN OF CALEDON APR'D: C.C. DATE: JUNE 08 APR 19 STANDARD No. 701 NOW 801 CONIFEROUS TREE PLANTING JUNE 08 STANDARD No. 1105 NOW 701 STANDARD No. 801 REVISION APR'D DATE

CONIFEROUS TREE PLANTING DETAIL TOWN OF CALEDON STANDARD

1. WILTPROOF IN NURSERY PRIOR TO

2. PRUNING SHALL BE LIMITED TO

DEAD, DISEASED OR BROKEN

BRANCHES AFTER PLANTING.

TREE. DO NOT TRIM LEADER

GRADE TO ALLOW FOR

SET TREE STAKES JUST INSIDE TREE PIT AS SHOWN

SLOPE SITUATION

FINISHED GRADE

3. SET TOP OF ROOT BALL 75-100mm

CUT AND REMOVE TOP 1/3 OF BURLAP FROM ROOTBALL, INCLUDING ALL TIE ROPE AND WIRE

SCARIFY, LOOSEN, AND IRRIGATE THE INSIDE OF THE TREE PIT PRIOR TO PLANTING

PROVIDE 75mm SOIL MOUND AT BASE OF PIT AS SHOWN

TOWN OF CALEDON

DECIDUOUS TREE PLANTING

TOWN OF CALEDON STANDARD

DECIDUOUS TREE PLANTING DETAIL

MAINTAIN ORIGINAL SHAPE OF THE

HIGHER THAN ADJACENT FINISHED

DELIVERY.

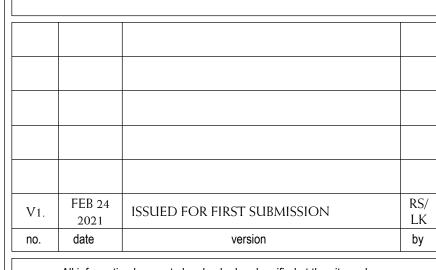
BRANCH.

SETTLEMENT.


NOTES: 1. SHRUB HEIGHT SHALL BE MEASURED FROM FINISHED GRADE TO UPPER MAIN MASS OF SHRUB BRANCHES. AFTER PLANTING. MAINTAIN ORIGINAL SHAPE OF SHRUB. DO NOT TRIM LEADER BRANCI 2. SHRUBS PLANTED IN GROUPS SHALL BE SET IN CONTINUOUS BEDS AS SHOWN ON PLAN. 3. SET SHRUBS 50mm HIGHER THAN ADJACENT FINISHED GRADE TO ALLOW FOR SETTLEMENT. 4. PLANTING METHOD ILLUSTRATED APPLIES EQUALLY TO BARE ROOT, POTTED, OR B&B NURSERY STOCK CONSTRUCT 100mm SOIL SAUCER AROUND TREE BASE AND COVER WITH 75mm APPROVED SHREDDED WOOD MULCH OVER ENTIRE BED AREA BIODEGRADABLE WEED BARRIER TO BE APPROVED BY TOWN STAFF PRIOR TO INSTALLATION SPECIFIED SOIL MIXTURE FIRMLY COMPACTED TO ELIMINATE AIR POCKETS AND PREVENT SETTLEMENT REMOVE NURSERY POTS OR WRAP PRIOR TO PLANTING EXCAVATE AND PREPARE PLANTING BED TO MINIMUM 500mm DEPTH AS SPECIFIED TOWN OF CALEDON PR'D: C.C. STANDARD No. 702 NOW 802

STANDARD No. 1110 NOW 702 DRAWN: abal JUNE 08 SHRUB PLANTING WEED BARRIER ADDED MARCH 08 STANDARD No. 802 APR'D DATE

SHRUB PLANTING DETAIL TOWN OF CALEDON STANDARD



All information hereon to be checked and verified at the site and any discrepancies must be reported to and clarified by the landscape architect before commencing work. All drawings, specifications, details, digital information, etc., prepared by the landscape architect are instruments of service and as such are his property and must be returned at his request.



project SP No. PRE-20-0096 PROPOSED INDUSTRIAL DEVELOPMENT 12862 DIXIE ROAD

CALEDON, ONTARIO

TRIBAL PARTNERS CANADA INC.

drawing

NTS

LANDSCAPE DETAILS

JANUARY 4 , 2021 file 3415 D1 R0-2101XX scale* AS SHOWN direction project no. 3415 sheet no.

*NOTED SCALE IS APPLICABLE ONLY WHEN PRINTED ON ARCH D (24"x36") SIZE SHEET